# Dewpoint Transmitter Series XDT



# -100°C to + 20°C Dewpoint



## APPLICATIONS

- Monitoring and control of air dryers
- Plastic dryers
- Welding gases
- Laser gases
- Petrochemical feedstock gases
- Natural gas processing, transportation and distribution
- Clean rooms
- Transformer and switch gear insulation gases
- Glove boxes
- Cryogenic gases
- Heat treating furnaces
- Industrial specialty gases
- Many more

## www.xentaur.com

#### GENERAL

The Xentaur digital dewpoint transmitters are designed as compact, simple and reliable instruments, which will continually monitor air dryer performance, compressed air quality and dry gas moisture, from ambient dewpoint levels to as low as -100°C (-148°C).

#### **APPLICATIONS**

Xentaur dewpoint transmitters are used wherever the dewpoint in a gas is critical. Applications include: monitoring and control of air dryers, plastic dryers, welding and laser gases, petrochemical feedstock gases, natural gas, clean rooms, glove boxes, transformer and switch gear insulation gases, cryogenic gases, heat treating furnaces, industrial specialty gases and many more.

#### ELECTRONICS

The transmitter electronics take full advantage of state of the art microprocessor technology and offer many advanced intelligent features. With optional dual alarms, analog and digital outputs, the Xentaur dewpoint transmitters can be used as indicators, alarm units or controllers.

#### PROGRAMMABLE ALARM RELAYS OPTION

The two optional alarm relays can be independently programmed to switch at any dewpoint with variable hysteresis, which makes the transmitter ideally suited as an energy saving controller for desiccant dryers in "dewpoint demand" mode or safety cutoff in process control, high power laser, etc. The status of the relays is shown on the display with flashing HI or LO indicators while displaying the dewpoint.

#### ANALOG AND DIGITAL OUTPUTS OPTIONS

Analog and digital outputs are isolated from the sensor. The analog current or voltage output can be programmed to span the full or a portion of the range and is linear to the selected engineering units. The RS-232 interfaces into the serial port of any PC or Mac, for a simple operation with any standard communications program.

#### USER-FRIENDLY INTERFACE

The instrument is operated through a menu driven user interface consisting of a custom LCD display with backlight, and four push buttons.

#### **ENGINEERING UNITS**

The user can select from the following engineering units. Dewpoint in °C or °F, ppmv, g  $\rm H_2O/m^3,$  lbs  $\rm H_2O/$  million scf.

### PRESSURE CORRECT FUNCTION

Results are displayed at sensor pressure or by pushing the Pressure Correct key at a user selectable alternate pressure, such as the line pressure.

#### SPANCHECK IN THE FIELD

This field calibration procedure is fully automated and the user is prompted through a simple one minute procedure, which requires no additional equipment.

#### **ERROR INDICATION**

The instrument has indication for sensor open, short or electronic system failure, which can activate any of the alarm relays.

#### **NIST / NPL TRACEABILITY OPTION**

Certificates for NIST and NPL traceability are available upon request. Instruments can be recertified periodically at Xentaur's laboratories.

## SAME TRANSMITTER - MULTIPLE CONFIGURATIONS



Model XDT-OEM is a stand alone board suitable for mounting in existing enclosures. Connections are made through a pluggable screw terminal block which allows cables to leave the board vertically or horizontally.

The electronic board can be broken into two parts and sandwiched to accommodate space constraints.



Model XDT-PM houses the transmitter in a panel mount industry standard DIN 43700 box, 7.5cm deep. Connections are made through a pluggable screw terminal block.

The panel mount model is available with the push buttons on the outside of the front panel (shown above) or with the push buttons hidden behind the front panel.

Model XDT-NEMA houses the transmitter



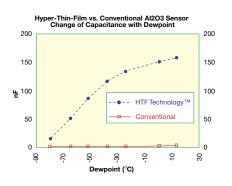
in a NEMA 4 (IP65) enclosure. Ideally suited for industrial environments.

Can be ordered UL approved for use in Hazardous Locations Class I Division 2 Groups A, B, C & D; Class II Groups F & G. And optionally Providing Intrinsically Safe output for use in Hazardous Locations Class I Division 1 Groups A, B, C, & D; Class II Groups E, F & G.

Also Available: XDT in explosion proof enclosure, UL approved for use in Hazardous Locations Class I Division 1 Groups B, C & D; Class II Groups E, F & G. Provides Instrinsically Safe output for use in Hazardous Locations Class I Division 1 Groups A, B, C & D; Class II Groups E, F & G The Xentaur HTF<sup>™</sup> Aluminum Oxide sensor is the product of years of intensive research and has been thoroughly field proven. Xentaur HTF<sup>™</sup> technology offers significant performance advantages over all other aluminum oxide moisture sensors.

#### HIGH CAPACITANCE RESPONSE

Due to a hyper-thin film and a special pore geometry, Xentaur sensors have a capacitance change over their full range, several orders of magnitude larger than that of conventional aluminum oxide sensors. Additionally,



this change is quasi linear and its sensitivity to temperature is negligible. The advantages of a linear high capacitance response are: better sensitivity, better repeatability and

faster response times. Also, the measurement system is less prone to noise and drift, and signal conditioning is kept to a minimum.

#### INTERCHANGEABLE SENSORS

HTF<sup>™</sup> Al<sub>2</sub>O<sub>3</sub> high capacitance sensors are manufactured with high uniformity. Consequently, sensors are freely interchangeable without factory calibration or changing of EPROMS, as is required with conventional aluminum oxide sensors.

#### SPANCHECK WITHOUT REFERENCE STANDARDS

Xentaur HTF<sup>™</sup> high capacitance sensors have a very low residual capacitance when dry, and saturate at a predesigned level of humidity above +20°C (+68°F). This allows a span check of the sensor by cupping the sensor in the palm of one's hand for one minute, and adjusting the instrument to its upper range limit. The advantages of this span check system are obvious: Xentaur sensors can be field calibrated anywhere, anytime without using expensive and cumbersome calibration standards. Sensors do not have to be returned to the factory for recalibration, which also eliminates the need for a second stand-by sensor.

#### ADVANCED MECHANICAL SENSOR DESIGN

Xentaur HTF<sup>™</sup> sensors have been designed for the requirements of tough industrial environments. The

## HTF<sup>™</sup> Al<sub>2</sub>O<sub>3</sub> ADVANTAGES:

- Up to 600x more sensitive than conventional sensors
- Sensors are freely interchangeable
- Field calibration with NIST traceable reference standards
- Faster response

sensor element is encapsulated in a 100 micron stainless steel sintered filter. The filter housing is screwed onto a stainless steel sensor fitting which is available for pressures of up to 340 bar (5000 psi) (FM tested). When sensor elements have to be replaced the sensor fitting can be saved. The sensor fitting has two mounting threads, which make it easy to use existing sample cells. The cable is connected through a BNC connector.



## TECHNICAL SPECIFICATIONS OF XENTAUR HTF™ SENSORS

#### SENSOR ELEMENT:

Туре:	Hyper Thin Film high capacitance AL <sub>2</sub> O <sub>3</sub>
Dewpoint range:	2 0
XTR-100	-100°C to +20°C (-148°F to +68°F)
XTR-65	-65°C to +20°C (-85°F to +68°F)
Capacitance:	15 nF to 200 nF
Accuracy:	± 3°C (±5.5°F )
Repeatability:	±0.5°C (±0.9°F)
Response time*:	For a step change from -40°C to -60°C:
	63% in 90 seconds
	90% in 450 seconds
Temperature range:	-30°C to +50°C (-22°F to 104°F)
Sample Flow range	
(linear velocity at 1 atm):	Static to 100 m/s
Storage temperature:	-40°C to 50°C (-40°F to +120°F)
SpanCheck:	Sensor saturates at dewpoint
	above +20°C (+68°F)

#### FITTING:

Pressure operating range: Star	ıdard: 34 bar (500 psi)
Opti	onal: 340 bar (5000 psi)
Mechanical connections: 14m	m x 1.25 mm threads, and
3/4"	-16 threads (other threads available)
Electrical connections: Fem	ale BNC connector
Sensor cable: Coa	xial cable (75 $\Omega$ with maximum
capa	acitance of 50 pF/m).
Max	imum cable length: 914 m (3000 ft)

\* These response times are not directly comparable to competitors data because of differences in measurement methodology and data presentation. Please inquire for detailed comparisons between Xentaur and other major sensor manufacturers. Our sensors are significantly faster.

#### For more details: http://www.xentaur.com

- Better repeatability
- Longer sensor life
- Less drift
- Negligible temperature coefficient

## XDT SERIES TECHNICAL SPECIFICATIONS

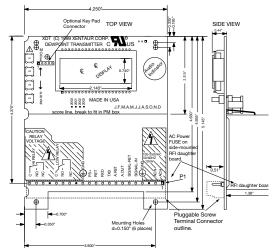
#### Transmitter:

fransmitter.	
Sensor type:	. High capacitance Al <sub>2</sub> O <sub>3</sub>
Input Resolution:	. 0.1°C dewpoint
Indicators:	. LCD with backlight, 3.5 digits and custom legends for units and mode, audio alert
En alma avia a cualtar	,
Engineering units:	. Dewpoint in °F and °C,
0	ppmv, g $H_2O/m^3$ , lbs $H_2O/mm$ scf,
	4 push buttons, all settings stored in EEPROM
Output options:	. 4-20mA, 0-24mA or voltage outputs, linear to selected
	engineering units, programmable span and range, 0.1°C dewpoint resolution.
	RS-232 , baud rate 9600, resolution 0.1°C dewpoint
Isolation:	. Sensor is isolated from the power supply, analog output and RS-232.
Alarm relays option: .	. Two programmable alarm relays with programmable
	variable hysteresis, rated at 10A @240V. Failure
	indication programmable to trigger alarm relays.
Power requirements:	. 100 - 240 VAC, 50 or 60 Hz, autoranging or by order
·	12VDC or 15-30VDC 0.5A
Connections:	. Pluggable screw terminal block
	. Polycarbonate, Nema 4/4x Dimensions W-12cm x H-16cm
	x D-9cm (W-4.7" x H-6.3" x D-3.5"); DIN 43700 - 8cm (3")
	deep.
Temperature range	F
	10° to 50°C (14° to 122°F)
	. a) Medical Breathing Air Monitoring and Alarm Option,
- <b>F</b>	complies with the recommendations of NFPA 99, 1996
	edition
	b) On-board battery backed real-time clock option,
	facilitating Scheduled Timer Activated Single Point Self
	Calibration/Verification procedure for sample systems
	equipped with an electrically actuated switchover valve.
Warranty:	. 1 year for full workmanship and defective parts.
	. Tyou for fail working and dolootive parts.

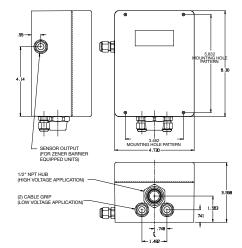
Class I, Division 1 Groups A, B, C, & D; Class II Groups E, F, & G; Class I Division 2 Groups A, B, C, & D; Class II Groups F & G; EEx d[ia] IIB+H2

Dimensions of Element and Fitting (other threads are available)

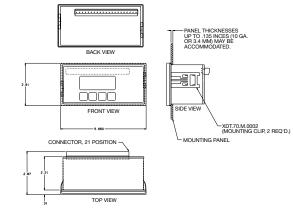
#### **Dimensions XDT-OEM**



#### Dimensions XDT-NEMA



#### Dimensions XDT-PM



Sample cells and complete sampling systems available. For more information, refer to website

3" min

flats for 1

cable with

NC connector

" wrench

male BNC connector

nolded-on

#### **XENTAUR CORPORATION**

2.230"

Viton A O-ring 3/4"-16

14mm x 1.25mm

⟨Ex⟩ **(€ \$}** 

(Ůľ

84F Horseblock Road Yaphank, NY 11980 Phone: (631) 345-3434 Fax: (631) 345-5349 email: xentaur@xentaur.com www.xentaur.com

#### **REPRESENTED BY:**